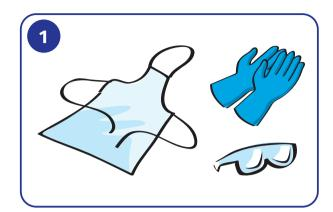
# TITAN CHLOR PLUS®

# **BLOOD SPILLS**

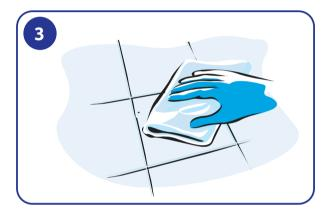




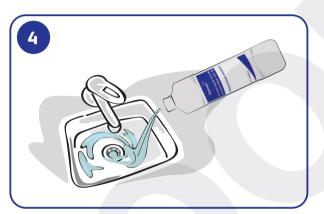
Wear disposable gloves and apron. When using the solution, safety glasses should be worn if there is a risk of splashing.



To make solution, dissolve TITAN Chlor Plus tablets (according to dilution instructions below) in cold water. Leave lid off dilution bottle until tablets have dissolved. Mark date and time prepared on dilution bottle. Place disposable paper with solution over blood. Leave for 2 minutes and dispose as clinical waste.



Clean and disinfect the area larger than the spillage area with TITAN Chlor Plus solution.



Keep solution for no longer than 24 hours. Dispose of remaining solution as healthcare waste. Rinse with running water.



Dispose of gloves and apron in orange waste stream. Wash hands after removing gloves and apron.

### **DILUTION INSTRUCTIONS**

#### **DISINFECTION OF BLOOD SPILLS (10,000 PPM AVAILABLE CHLORINE)**

Disinfection of Blood Spills using : **TITAN Chlor Plus Tablets** 

TITAN CHLOR PLUS 10,000ppm • Leave lid off dilution bottle until tablets have dissolved

1 tablet per 100ml cold water

e.g. 5 tablets per 500ml

e.g. 10 tablets per 1,000ml (1L)

**CONTACT TIME** 2 minutes

2 minutes

#### WARNINGS & PRECAUTIONS

Solution



**AVOID** contact with skin and eyes. **DO NOT** breathe dust/fume/gas/ mist/vapors/ spray.



**DO NOT** use directly on urine or vomit. Mixing this product with acid or ammonia releases chlorine gas.



**AVOID** prolonged contact with stainless steel or clothing.



**ALWAYS** dispose used materials as clinical waste. Wash hands thoroughly after handling.



**ALWAYS** keep container tightly closed. Store in a secure dry place in suitable labelled containers.



**ALWAYS** keep out of reach of children.



**ALWAYS** dispose of each solution after 24 hours. Refer to your SDS and hospital

policy.



**USE ONLY** with adequate ventilation.



## PLEASE REFER TO SDS AND HOSPITAL POLICY