

Physiotherapists say these simple exercises can help improve strength and movement. Try them daily or at least twice a week.


For every exercise sit up straight in a chair. If possible, sit away from the back of the chair and have your feet flat on the floor.

- Make sure the chair you use is sturdy
- Wear supportive shoes
- If you experience chest pain, dizziness or shortness of breath, stop and call your GP or call 111
- A slight soreness the day after exercise is quite normal



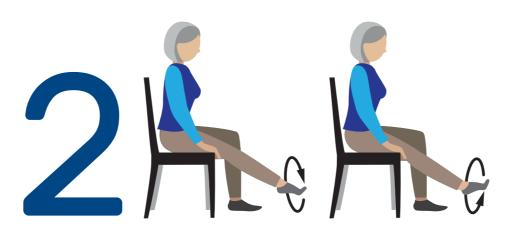






Heel Raises


Lift your heels off the floor and lower them. Repeat 10 times.



Ankle Circles

Circle your ankles 10 times. Repeat in the opposite direction.


Repeat with other leg.



Straighten Knee

Straighten your knee and pull your toes up towards you. Hold for 5 seconds. Slowly relax to starting position and repeat 5 times.

Repeat with other leg.



Seated Marching

Lift your feet off the floor one at a time. Count to 20.



Arm Reaching

Place hands on your shoulders, reach up to the ceiling.

Repeat 10 times.



Seated Rowing

Start with your arms straight out in front. Pull your arms back in a rowing motion. Repeat 10 times.